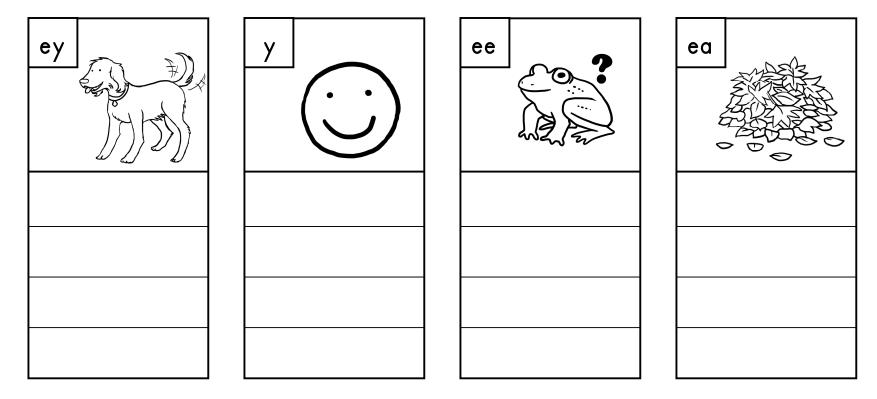

Cut and Paste 3a



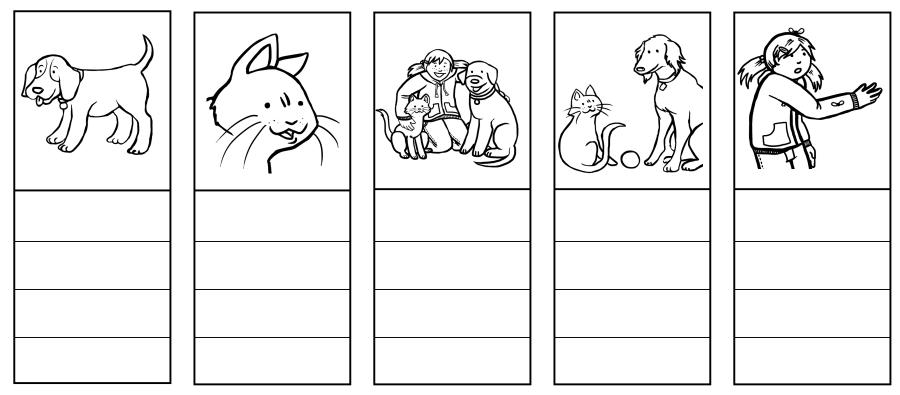
Smokey	happy	green	leaves
green	Smokey	happy	Smokey
happy	green	leaves	green
leaves	leaves	Smokey	happy

Cut and Paste 3b




ball	love	bush	fun	<u>in</u> the bush
bush	fun	ball	love	bush
love	bush	love	<u>in</u> the bush	ball
fun	<u>in</u> the bush	<u>in</u> the bush	ball	fun

Cut and Paste 3c



<u>He</u> is a dog.	<u>She</u> is a cat.	<u>We</u> are here.	<u>Be</u> happy.	bugs on <u>me</u>
<u>She</u> is a cat.	<u>He</u> is a dog.	<u>Be</u> happy.	<u>We</u> are here.	<u>He</u> is a dog.
<u>We</u> are here.	<u>Be</u> happy.	bugs on <u>me</u>	bugs on <u>me</u>	<u>She</u> is a cat.
<u>Be</u> happy.	bugs on <u>me</u>	<u>She</u> is a cat.	<u>He</u> is a dog.	<u>We</u> are here.



Phonics Practice 3 Reading Roots Literacy Ltd. ©2011

Spelling List 3

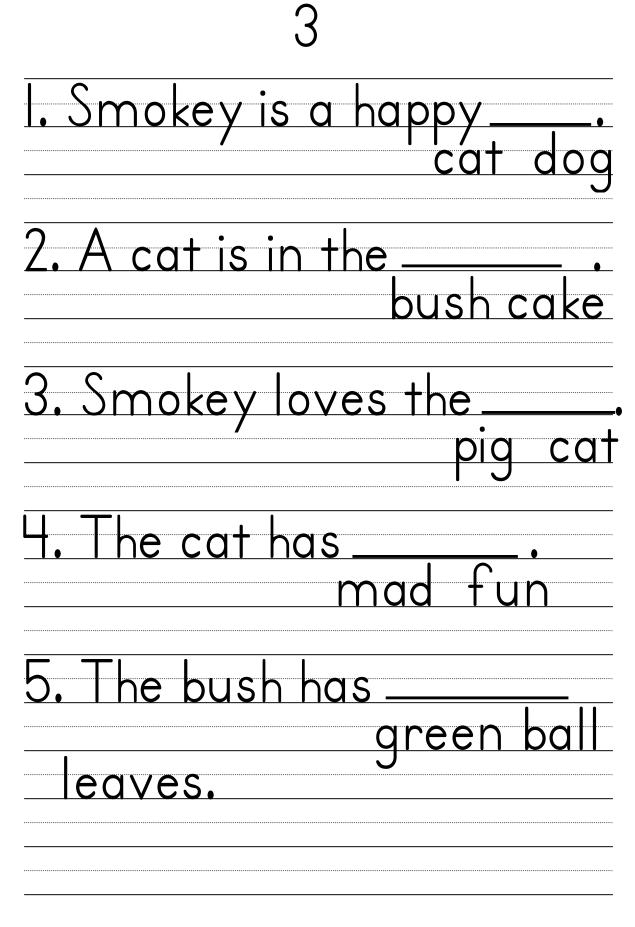
When a vowel is at the end of a twoletter word, we usually say its name.

l. he	
2. be	
3. me	
11	
4. we	
5. is	
6	
<u>6. on</u>	
7	
8 ~	
<u>u. u</u>	

Parents: Please dictate these words to your child, He/she should say the <u>sounds</u> of the letters while printing them.

Spelling Test

1		
•		
2		
2.		
3.		
<u>J.</u>		
<u> </u>		
5.		
6		
7		
		<u>.</u>
2		
<u>U.</u>		
		<u> </u>



Drawing Comprehension For Reader 3 Draw:

Smokey has a green	The bush has green
ball.	leaves.
The cat loves	The cat has the
Smokey.	green ball.